
## Easy Ways To Get Your Students Playing, Laughing And Learning - Language Series 101

- 1. Use games to teach new vocabulary. There are many different games that you can use to teach new vocabulary. Some popular games include Bingo, Pictionary, and Charades. Games are a great way to get students moving and interacting with each other. They also help students to remember new words in a fun and engaging way.
- 2. **Incorporate music into your lessons.** Music is a powerful tool that can be used to teach language. You can use songs to teach new vocabulary, grammar, and pronunciation. You can also use music to create a more relaxed and enjoyable learning environment.
- 3. **Use videos to teach language.** Videos are another great way to teach language. You can use videos to teach new vocabulary, grammar, and pronunciation. You can also use videos to show students how to use the language in real-life situations.
- 4. **Tell stories in the target language.** Storytelling is a great way to teach language. Stories can be used to teach new vocabulary, grammar, and pronunciation. They can also be used to teach students about the culture of the target language.
- 5. Role-play in the target language. Role-playing is a great way to get students to practice using the target language in real-life situations. Role-playing can be used to teach new vocabulary, grammar, and pronunciation. It can also be used to teach students about the culture of the target language.

- 6. **Use humor in your teaching.** Humor is a great way to make learning more enjoyable. You can use humor to tell jokes, stories, or anecdotes. You can also use humor to create games and activities. Humor can help to reduce stress and make learning more fun.
- 7. **Encourage student participation.** Student participation is essential for creating a positive and productive learning environment. Encourage students to ask questions, answer questions, and participate in class discussions. The more students participate, the more they will learn.
- 8. Create a positive and supportive learning environment. A positive and supportive learning environment is essential for student success. Make sure that your classroom is a safe and welcoming place where students feel comfortable taking risks and making mistakes.
- 9. **Be patient and encouraging.** Learning a new language takes time and effort. Be patient with your students and encourage them to keep trying. The more they try, the more they will learn.
- 10. **Have fun!** Learning a new language should be fun! Make sure that you are enjoying the learning process. If you are having fun, your students will have fun too.


By incorporating play, laughter, and learning into your teaching, you can create a more engaging and enjoyable language classroom. These activities will help your students to learn more effectively and have fun while ng so.

101 Great Classroom Games: Easy Ways to Get Your Students Playing, Laughing, and Learning (101... Language Series) by Alexis Ludewig




Language : English
File size : 12408 KB
Text-to-Speech : Enabled
Screen Reader : Supported
Enhanced typesetting : Enabled
Word Wise : Enabled
Print length : 345 pages





## Unveiling the Dark Underbelly of America: A Comprehensive Exploration into the Country's Hidden Truths

America, often hailed as a beacon of hope and progress, conceals a darker side that remains largely unknown. Beneath the façade of...



## Write Therefore Am: Exploring the Profound Interplay Between Writing and Identity

In the realm of human experience, the act of writing holds a profound and multifaceted significance. It is a practice that transcends mere scribbling...